DECATUR POLICE DEPARTMENT 2021- 1st QUARTER

DEMOGRAPHIC ANALYSIS OF POLICE INITIATED STOPS January 1, 2021 – March 31, 2021

(COVID-19 / Pandemic)

Total Stops 414

Residents 44

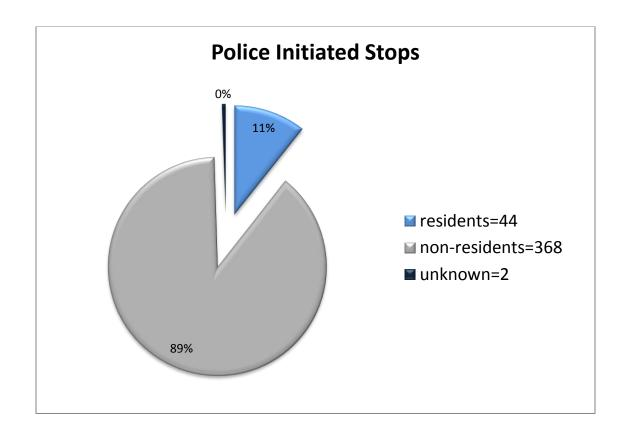
Non-residents 368

Unknown 2

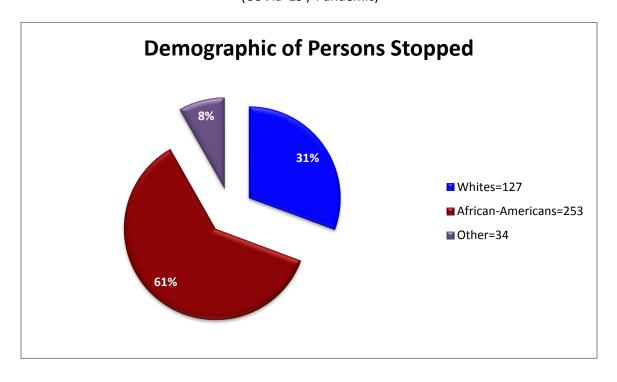
Whites 127

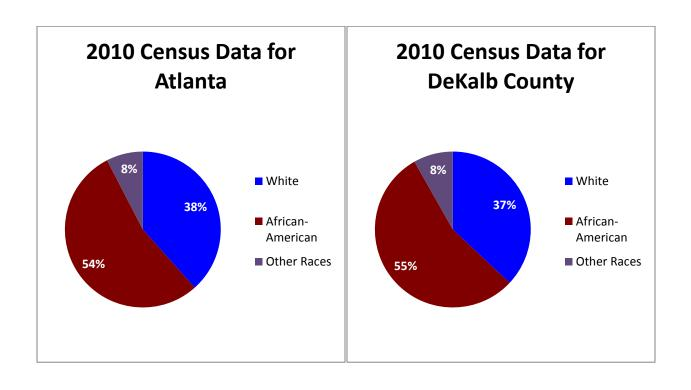
African-Americans 253

Other 34

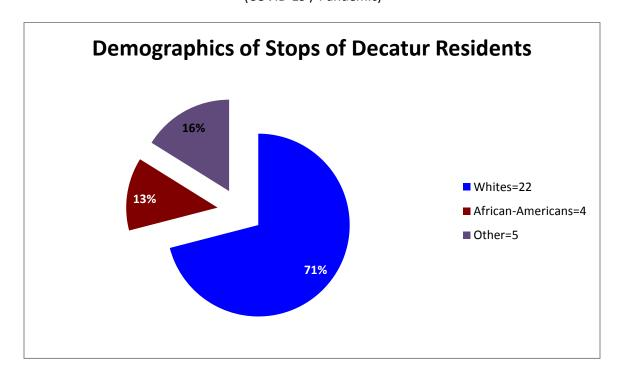


DECATUR POLICE DEPARTMENT 2021- 1st QUARTER DEMOGRAPHIC ANALYSIS OF POLICE INITIATED STOPS January 1, 2021 – March 31, 2021 (COVID-19 / Pandemic)





DECATUR POLICE DEPARTMENT 2021- 1st QUARTER DEMOGRAPHIC ANALYSIS OF POLICE INITIATED STOPS January 1, 2021 – March 31, 2021 (COVID-19 / Pandemic)



DECATUR POLICE DEPARTMENT 2021- 1st QUARTER DEMOGRAPHIC ANALYSIS OF POLICE INITIATED STOPS January 1, 2021 – March 31, 2021 (COVID-19 / Pandemic)

